

SOD-882 Plastic PackageFast Switching Diode

Absolute Maximum Ratings T_A = 25°C unless otherwise noted


Symbol	Parameter	Value	Units	
P _D	Power Dissipation	150	mW	
T _{STG}	Storage Temperature Range	-55 to +125	°C	
TJ	Operating Junction Temperature	+125	°C	
V _{RM}	Peak Reverse Voltage	90	V	
V_R	DC Reverse Voltage	80	V	
I _{FM}	Peak Forward Current	225	mA	
I _{surge}	Surge Forward Current (Pulse Width=1s)	500	mA	

These ratings are limiting values above which the serviceability of the diode may be impaired.

Green Product



SOD882 Package



Specification Features:

- High Speed Switching
- Small Surface Mounting Type (DFN1006)
- RoHS Compliant
- Green EMC
- Matte Tin(Sn) Lead Finish
- Band Indicates Cathode
- Weight: approx. 0.001g

DEVICE MARKING CODES:

Device Type	Marking	Shipping
1SS400BS	3	10,000/Tape & Reel

Electrical Characteristics $T_A = 25^{\circ}C$ unless otherwise noted

Symbol	Parameter	Test Condition	Limits		Unit
		rest Condition	Min	Max	Unit
V _F	Forward Voltage	I _F =100mA		1.2	Volts
I _R	Reverse Current	V _R =80V		0.1	uA
C _T	Capacitance between terminals	V _R =0.5V, f=1MHz		4	pF
t _{rr}	Forward Voltage	V_R =6 V , I_F =10 m A, R_L =100 Ω		4	nS

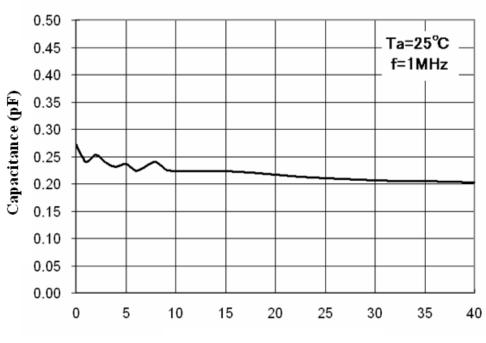
Number: DB-296

December 2016, Revision A



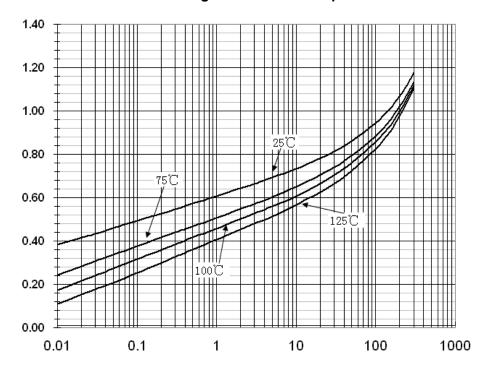
Typical Performance Characteristics

Total Capacitance



Reverse Voltage (V)

Forward Voltage vs Ambient Temperature



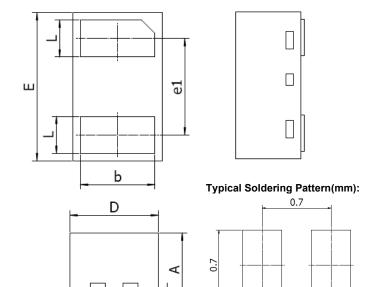
Number: DB-296

December 2016, Revision A





SOD882 Package Outline



0.4

0.3

	MILLIMETERS		INCHES		
DIM	NIN NAV				
	MIN	MAX	MIN	MAX	
Α	0.46	0.50	0.018	0.020	
A1		0.03		0.001	
b	0.45	0.55	0.018	0.022	
D	0.55	0.65	0.022	0.026	
Е	0.95	1.05	0.037	0.041	
e1	Тур. 0.65		Тур. 0.026		
L	0.20	0.30	0.008	0.012	





NOTICE

The information presented in this document is for reference only. Tak Cheong reserves the right to make changes without notice for the specification of the products displayed herein.

The product listed herein is designed to be used with ordinary electronic equipment or devices, and not designed to be used with equipment or devices which require high level of reliability and the malfunction of with would directly endanger human life (such as medical instruments, transportation equipment, aerospace machinery, nuclear-reactor controllers, fuel controllers and other safety devices), Tak Cheong Semiconductor Co., Ltd., or anyone on its behalf, assumes no responsibility or liability for any damagers resulting from such improper use of sale.

This publication supersedes & replaces all information reviously supplied. For additional information, please visit our website http://www.takcheong.com, or consult your nearest Tak Cheong's sales office for further assistance.

Number: DB-100 April 14, 2008 / A