EVERLIGHT ELECTRONICS CO.,LTD.

Technical Data Sheet

Chip LED with Bi-Color (Multi-Color)

19-226/R6BHC-B01/2T

Features

- Package in 8mm tape on 7" diameter reel.
- Compatible with automatic placement equipment.
- Compatible with infrared and vapor phase reflow solder process.
- Multi-color type.
- Pb-free.
- RoHS refer to SMD B TYPE SGS report

Descriptions

- The 19-226 SMD Taping is much smaller than lead frame type components, thus enable smaller board size, higher packing density, reduced storage space and finally smaller equipment to be obtained.
- Besides, lightweight makes them ideal for miniature applications. etc.

Applications

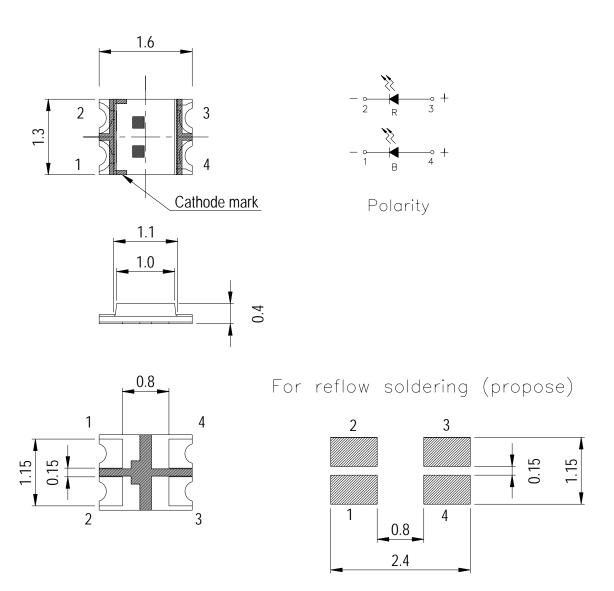
- Backlighting in dashboard and switch.
- Telecommunication: indicator and backlighting in telephone and fax.
- Flat backlight for LCD, switch and symbol.
- General use.

Device Selection Guide

	T 0.1			
Type	Material	Emitted Color	Lens Color	
R6	AlGaInP	Brilliant Red	W Cl	
ВН	InGaN	Blue	Water Clear	



Package Outline Dimensions



Note: The tolerances unless mentioned is ± 0.1 mm, Unit = mm



Absolute Maximum Ratings (Ta=25°C)

Parameter	Symbol	Rating	Unit	
Reverse Voltage	V_R	5	V	
Forward Current	I F	25	mA	
Operating Temperature	Topr	-40 ~ +85	$^{\circ}\!\mathbb{C}$	
Storage Temperature	Tstg	-40 ~ +90	$^{\circ}\!\mathbb{C}$	
Electrostatic Discharge	705	R6:2000		
(HBM)	ESD	BH:150	V	
	Pd	R6:60	mW	
Power Dissipation		BH:110		
Peak Forward Current		R6:60		
(Duty 1/10 @1KHz)	Ifp	BH:100	mA	
		Reflow Soldering: 260 °C for 10 sec.		
Soldering Temperature	Tsol	Hand Soldering : 350 °C for 3 sec.		

Everlight Electronics Co., Ltd. Device No:DSE-926-015

http://www.everlight.com Prepared date: 17-Jan-2006 Rev 1 Page: 3 of 11



Electro-Optical Characteristics (Ta=25 $^{\circ}$ C)

Parameter	Sym	bol	Min.	Тур.	Max.	Unit	Condition	
Luminous Intensity	Iv	R6 BH	72 45	100 80		mcd		
Viewing Angle	2θ	1/2		120		deg		
Peak Wavelength	λр	R6 BH		632 468		nm		
Dominant Wavelength	λd	R6 BH		624 470		nm	I _F =20mA	
Spectrum Radiation Bandwidth	Δλ	R6 BH		20 35		nm		
Forward Voltage	VF	R6 BH	1.7 2.7	2.0 3.3	2.4 3.7	V		
Reverse Current	Ir	R6 BH			10 50	μΑ	V _R =5V	

Notes:

1.Tolerance of Luminous Intensity ±10%

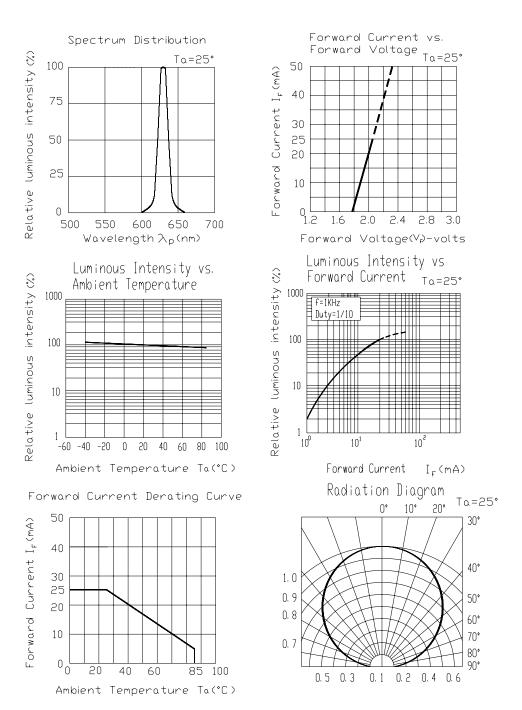
Everlight Electronics Co., Ltd.

Device No:DSE-926-015

http://www.everlight.com Prepared date: 17-Jan-2006 Rev 1 Page: 4 of 11

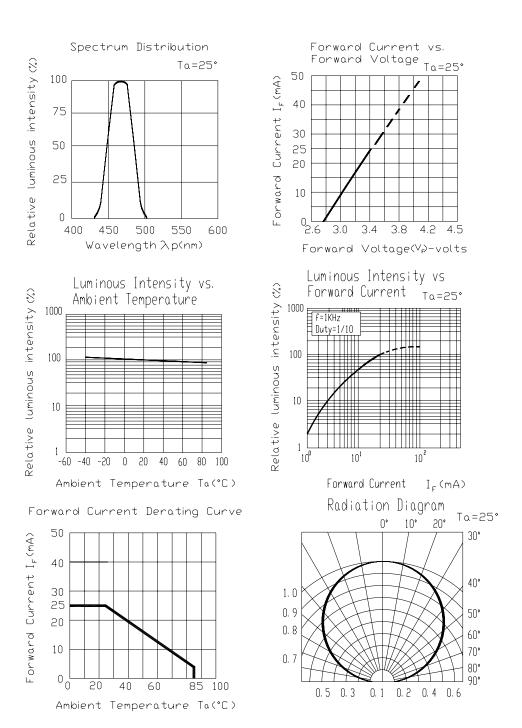
Typical Electro-Optical Characteristics Curves

R6



Typical Electro-Optical Characteristics Curves

BH

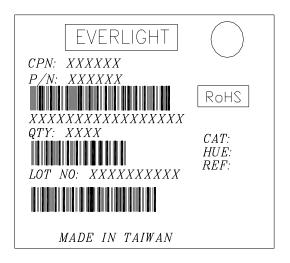


Label explanation

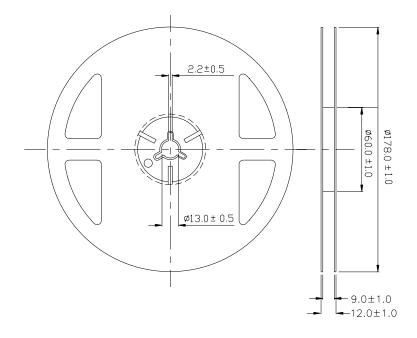
CAT: Luminous Intensity Rank

HUE: Dom. Wavelength Rank

REF: Forward Voltage Rank

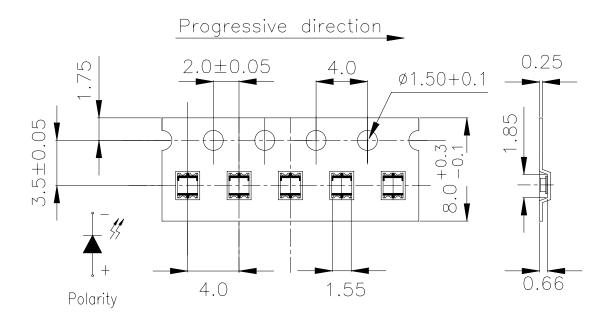


Reel Dimensions



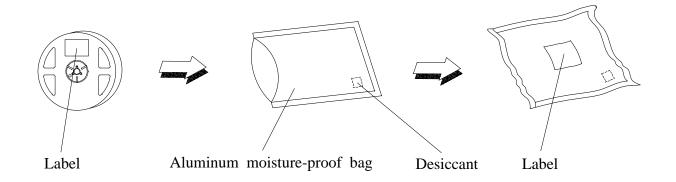
Note: The tolerances unless mentioned is ± 0.1 mm, Unit

Carrier Tape Dimensions: Loaded quantity 2000 PCS per reel



Note: The tolerances unless mentioned is ± 0.1 mm, Unit = mm

Moisture Resistant Packaging



Everlight Electronics Co., Ltd. Device No:DSE-926-015

http://www.everlight.com

Prepared date: 17-Jan-2006

Rev 1

Page: 8 of 11



Reliability Test Items And Conditions

The reliability of products shall be satisfied with items listed below.

Confidence level: 90%

LTPD: 10%

No.	Items	Test Condition	Test Hours/Cycles	Sample Size	Ac/Re
1	Reflow Soldering	Temp. : 260°C±5°C Min. 5sec.	6 Min.	22 PCS.	0/1
2	Temperature Cycle	$H: +100^{\circ}\mathbb{C}$ 15min \int 5 min $L: -40^{\circ}\mathbb{C}$ 15min	300 Cycles	22 PCS.	0/1
3	Thermal Shock	$H: +100^{\circ}\mathbb{C}$ 5min $\int 10 \sec$ $L: -10^{\circ}\mathbb{C}$ 5min	300 Cycles	22 PCS.	0/1
4	High Temperature Storage	Temp. : 100°C	1000 Hrs.	22 PCS.	0/1
5	Low Temperature Storage	Temp. : -40°€	1000 Hrs.	22 PCS.	0/1
6	DC Operating Life	$I_F = 20 \text{ mA}$	1000 Hrs.	22 PCS.	0/1
7	High Temperature / High Humidity	85°C / 85% RH	1000 Hrs.	22 PCS.	0/1

Everlight Electronics Co., Ltd. Device No:DSE-926-015

http://www.everlight.com

Rev 1

Page: 9 of 11

Prepared date: 17-Jan-2006

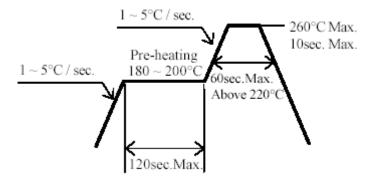
Precautions For Use

1. Over-current-proof

Customer must apply resistors for protection, otherwise slight voltage shift will cause big current change (Burn out will happen).

- 2. Storage
- 2.1 Do not open moisture proof bag before the products are ready to use.
- 2.2 Before opening the package, the LEDs should be kept at 30°C or less and 90%RH or less.
- 2.3 The LEDs should be used within a year.
- 2.4 After opening the package, the LEDs should be kept at 30° C or less and 70%RH or less.
- 2.5 The LEDs should be used within 168 hours (7 days) after opening the package.
- 2.6 If the moisture absorbent material (silica gel) has faded away or the LEDs have exceeded the storage time, baking treatment should be performed using the following conditions.

 Baking treatment: 60±5°C for 24 hours.
- 3. Soldering Condition
- 3.1 Pb-free solder temperature profile



- 3.2 Reflow soldering should not be done more than two times.
- 3.3 When soldering, do not put stress on the LEDs during heating.
- 3.4 After soldering, do not warp the circuit board.

Everlight Electronics Co., Ltd. http://www.everlight.com Rev 1 Page: 10 of 11

Device No:DSE-926-015 Prepared date: 17-Jan-2006 Prepared by: Jessica Chang

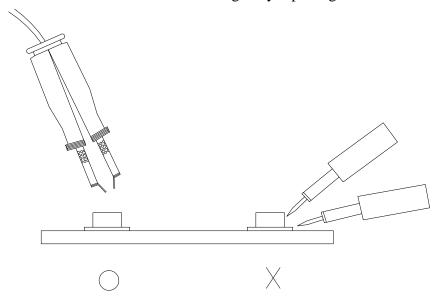


4. Soldering Iron

Each terminal is to go to the tip of soldering iron temperature less than 280° C for 3 seconds within once in less than the soldering iron capacity 25W. Leave two seconds and more intervals, and do soldering of each terminal. Be careful because the damage of the product is often started at the time of the hand solder.

5.Repairing

Repair should not be done after the LEDs have been soldered. When repairing is unavoidable, a double-head soldering iron should be used (as below figure). It should be confirmed beforehand whether the characteristics of the LEDs will or will not be damaged by repairing.



EVERLIGHT ELECTRONICS CO., LTD.

Office: No 25, Lane 76, Sec 3, Chung Yang Rd, Tucheng, Taipei 236, Taiwan, R.O.C Tel: 886-2-2267-2000, 2267-9936

Fax: 886-2267-6244, 2267-6189, 2267-6306

http://www.everlight.com

Everlight Electronics Co., Ltd. http://www.everlight.com Rev 1 Page: 11 of 11

Device No:DSE-926-015 Prepared date: 17-Jan-2006 Prepared by: Jessica Chang