

深圳市金航标电子有限公司

APPROVAL SHEET

CERAMIC ANTENNA

RoHS Compliance

Halogens Free Product

2.4 GHz ISM Band Working Frequency

P/N: KH8010080-A3T



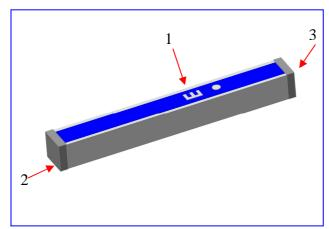
FEATURES

- 1. Surface Mounted Devices with a small dimension of 8.0 x 1.0 x 0.8 mm³ meet future miniaturization trend.
- 2. Low profile for thin type terminal
- 3. High Stability in Temperature / Humidity Change
- 4. High mechanical strength

APPLICATIONS

- 1. Bluetooth
- 2. Wireless LAN
- 3. HormRF
- 4. ISM band 2.4GHz wireless applications

CONSTRUCTION



Outline of 2.4GHz Antenna - KH8010080A3T

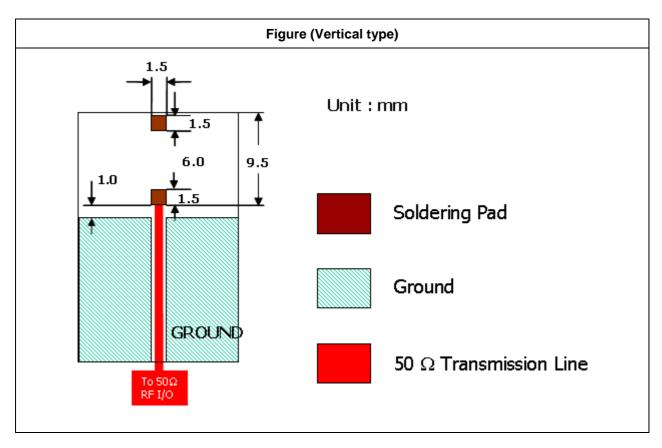
- 1. Identification mark
- 2. Soldering terminal
- 3. Feeding

DIMENSIONS

Figure	Symbol	Dimension
W T	L	8.00 ± 0.20mm
•	W	1.05 ± 0.20 mm
L	Т	0.80 ± 0.10 mm
$\downarrow \qquad \downarrow \qquad$	А	0.30 ± 0.20 mm



SOLDER LAND PATTERN DESIGN



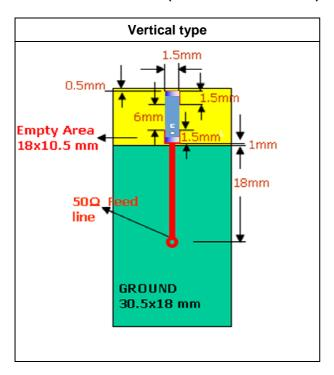
ELECTRICAL CHARACTERISTICS

KH8010080-A3T	Specification
Working Frequency Range	2.4 GHz ~ 2.5GHz
Gain	2 dBi (Typical)
VSWR	2 max.
Polarization	Linear
Azimuth Bandwidth	Omni-directional
Impedance	50Ω
Rated Power (max.)	3 Watts
Maximum Input Power	5 Watts for 5 minutes
Operation Temperature	-40°C ~ +85°C

Remark: The specification is defined based on the test board dimension as in below

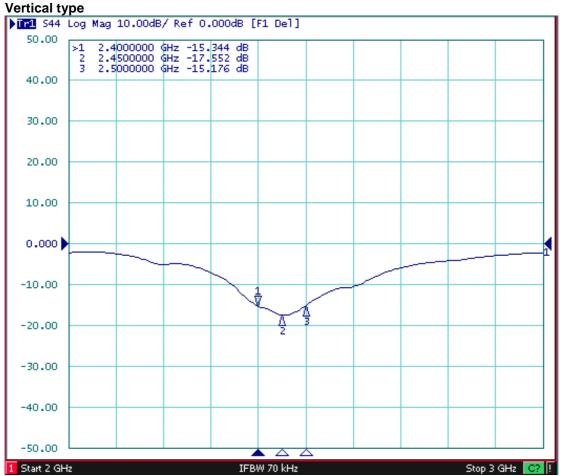


Antenna on Test Board (FR4 Thickness 0.8mm)



Antenna S11 on Test Board

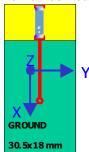


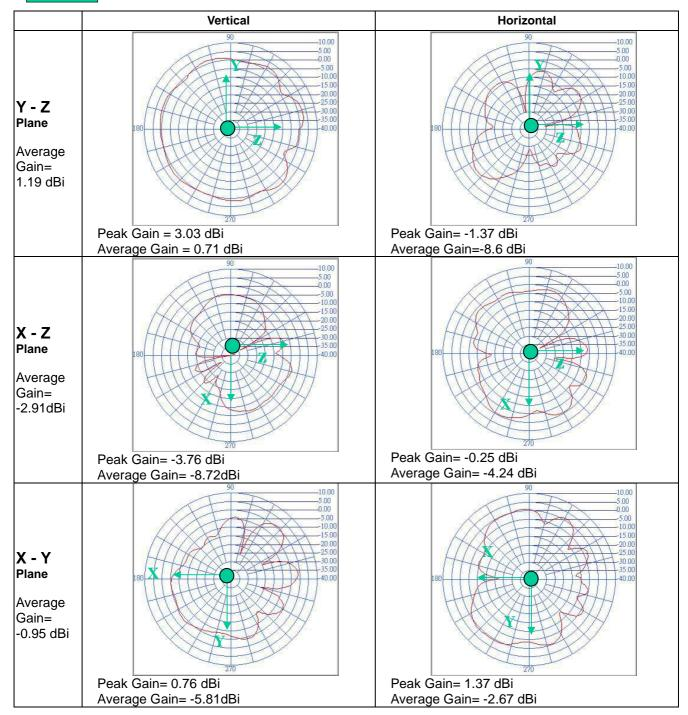




RADIATION PATTERN (Vertical type)

Radiation Pattern and Gain were dependent on measurement board design. The specification of KH8010080A3T antenna was measur ed based on the PCB size and installation position as shown in the below figure Test Board







RELIABILITY TEST

Test item	Test condition / Test method	Specification
Solderability JIS C 0050-4.6 JESD22-B102D	*Solder bath temperature : $235 \pm 5^{\circ}$ C *Immersion time : 2 ± 0.5 sec *Solder : Sn3Ag0.5Cu for lead-free	At least 95% of a surface of each terminal electrode must be covered by fresh solder.
Leaching (Resistance to dissolution of metallization) IEC 60068-2-58	*Solder bath temperature : $260 \pm 5^{\circ}\text{C}$ *Leaching immersion time : $30 \pm 0.5 \text{ sec}$ *Solder : SN63A	Loss of metallization on the edges of each electrode shall not exceed 25%.
Resistance to soldering heat JIS C 0050-5.4	*Preheating temperature : 120~150°C, 1 minute. *Solder temperature : 270±5°C *Immersion time : 10±1 sec *Solder : Sn3Ag0.5Cu for lead-free Measurement to be made after keeping at room temperature for 24±2 hrs	No mechanical damage. Samples shall satisfy electrical specification after test. Loss of metallization on the edges of each electrode shall not exceed 25%.
Drop Test JIS C 0044	*Height: 75 cm *Test Surface: Rigid surface of concrete or steel. *Times: 6 surfaces for each units; 2 times for each side.	after test.
Adhesive Strength of Termination JIS C 0051- 7.4.3	*Pressurizing force : 5N(≤0603) ; 10N(>0603) *Test time : 10±1 sec	No remarkable damage or removal of the termination.
Bending test JIS C 0051- 7.4.1	The middle part of substrate shall be pressurized by means of the pressurizing rod at a rate of about 1 mm/s per second until the deflection becomes 1mm/s and then pressure shall be maintained for 5±1 sec. Measurement to be made after keeping at room temperature for 24±2 hours	No mechanical damage. Samples shall satisfy electrical specification after test.



Temperature cycle	1. 30±3 minutes at -40°C±3°C,	No mechanical damage.	
JIS C 0025	2. 10~15 minutes at room temperature,	Samples shall satisfy electrical specification	
	3. 30±3 minutes at +85°C±3°C,	after test.	
	4. 10~15 minutes at room temperature,		
	Total 100 continuous cycles		
	Measurement to be made after keeping at		
	room temperature for 24±2 hrs		
Vibration	*Frequency: 10Hz~55Hz~10Hz(1min)	No mechanical damage.	
JIS C 0040	*Total amplitude: 1.5mm	Samples shall satisfy electrical specification	
	*Test times : 6hrs.(Two hrs each in three	after test.	
	mutually perpendicular directions)		
High temperature	*Temperature : 85°C±2°C	No mechanical damage.	
JIS C 0021	*Test duration: 1000+24/-0 hours	Samples shall satisfy electrical specification	
	Measurement to be made after keeping at	after test.	
	room temperature for 24±2 hrs		
Humidity	*Humidity: 90% to 95% R.H.	No mechanical damage.	
(steady conditions)	*Temperature : 40±2°C	Samples shall satisfy electrical specification	
JIS C 0022	*Time: 1000+24/-0 hrs.	after test.	
	Measurement to be made after		
	keeping at room temperature for 24±2		
	hrs		
	1000hrs data		
Low temperature	*Temperature : -40°C±2°C	No mechanical damage.	
JIS C 0020	*Test duration: 1000+24/-0 hours	Samples shall satisfy electrical specification	
	Measurement to be made after keeping at	after test.	
	room temperature for 24±2 hrs		



SOLDERING CONDITION

Typical examples of soldering processes that provide reliable joints without any damage are given in Fig 2

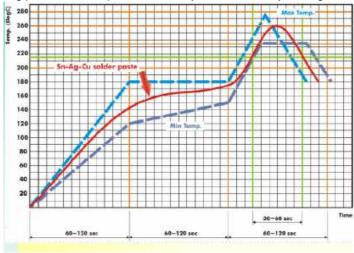


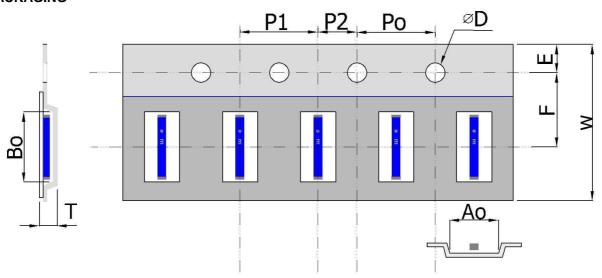
Fig 2. Infrared soldering profile

ORDERING CODE

RF	KH	801008	0	Α	3	Т
Walsin	Product code	Dimension code	Unit of	Application	Specification	Packing
HF: RF /Pb	KH : Antenna	Per 2 digits of	dimension	A: 2.4GHZ ISM	Design Code	T : Reeled
free device		Length, Width,	0 : 0.1 mm	Band		
		Thickness :	1 : 1.0 mm			
		e.g. :				
		801008 =				
		Length 80,				
		Width 10,				
		Thickness 8				

Minimum Ordering Quantity: 2000 pcs per reel.

PACKAGING

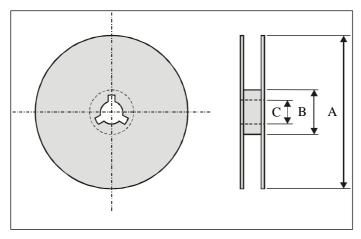


Plastic Tape specifications (unit :mm)

Index	Ao	Во	ΦD	Т	W
Dimension (mm)	1.20 ± 0.10	8.20 ± 0.10	1.50 ± 0.10	1.00 ± 0.10	16.0 ± 0.10
Index	Е	F	Po	P1	P2
Dimension(mm)	1.75 ± 0.10	7.50 ±0.10	4.00 ± 0.05	4.00 ± 0.10	2.00 ± 0.05



Reel dimensions



Index	А	В	С
Dimension (mm)	Φ178	Φ60.0	Ф13.0

Typing Quantity: 2000 pieces per 7" reel

CAUTION OF HANDLING

Limitation of Applications

Please contact us before using our products for the applications listed below which require especially high reliability for the prevention of defects, which might directly cause damage to the third party's life, body or property.

- (1) Aircraft equipment
- (2) Aerospace equipment
- (3) Undersea equipment
- (4) Medical equipment
- (5) Disaster prevention / crime prevention equipment
- (6) Traffic signal equipment
- (7) Transportation equipment (vehicles, trains, ships, etc.)
- (8) Applications of similar complexity and /or reliability requirements to the applications listed in the above.

Storage condition

- (1) Products should be used in 6 months from the day of WALSIN outgoing inspection, which can be confirmed.
- (2) Storage environment condition.
 - Products should be storage in the warehouse on the following conditions.

Temperature : -10 to +40°C

Humidity : 30 to 70% relative humidity

- Don't keep products in corrosive gases such as sulfur. Chlorine gas or acid or it may cause oxidization of electrode, resulting in poor solderability.
- Products should be storage on the palette for the prevention of the influence from humidity, dust and son on.
- Products should be storage in the warehouse without heat shock, vibration, direct sunlight and so on.
- Products should be storage under the airtight packaged condition.