

Features:

- Long operating life
- •Low Power Consumption
- Wide Viewing Angle
- ●Low voltage DC operated
- ●RoHS Compliant
- •Moisture sensitivity level: 3

Application:

- Backlight
- Decoration lighting
- motormeter
- Indicator



| Part Number | Dice Material | Emitted Color | Lens Color |
|-----------------|---------------|----------------------|-------------------------|
| E6C0606RQBC2UDA | AlGaInP-InGaN | Red-Blue | Water Clear or Diffused |

Electro-Optical Characteristics(Ta=25°C, @20mA)

| Parameter | Color | Symbol | Min. | Тур. | Max. | Unit |
|---------------------|-------|---------------------|-------------|------|------|------|
| | | | 70 | - | 150 | |
| Luminous Intensity | | IV | 70 | - | 150 | mcd |
| | - | | | - | - | |
| | | | · · · · · · | 15 | - | |
| Radiation Bandwidth | | $\triangle \lambda$ | - | 20 | - | nm |
| | _ | | - | - | - | |
| | | | 1.90 | 2.00 | 2.40 | |
| Forward Voltage | | VF | 2.90 | 3.00 | 3.40 | v |
| | _ | | - | - | - | |
| | | | 617 | 625 | 630 | |
| Dominant Wavelength | | λd | 460 | 465 | 470 | nm |
| | | | - | - | - | |
| Viewing Angle | - | 201/2 | - | 120 | - | deg |
| Reverse Current | - | IR | - | - | 10 | uA |

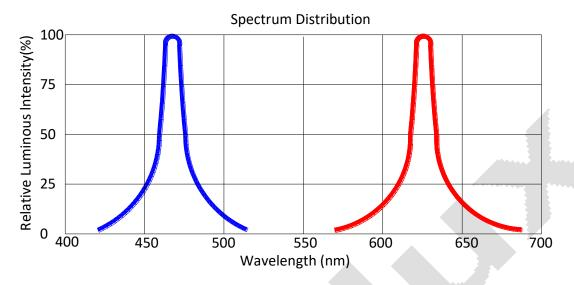
Absolute Maximum Ratings(Ta=25°C)

| Parameter | Symbol | Max. | Unit |
|--|--------|------------------|------|
| Peak Forward Current(1/10 Duty Cycle, 0.1ms Pulse Width) | IPF | 100 | mA |
| Forward Current | IF | 30 | mA |
| Reverse Voltage | VR | 5 | V |
| Electrostatic Discharge | ESD | 2000 | V |
| Operating Temperature Range | Topr | -40to+90 | °C |
| Storage Temperature Range | Tstg | -40to+90 | °C |
| Reflow Soldering | Tsld | 260°C for 10secs | |

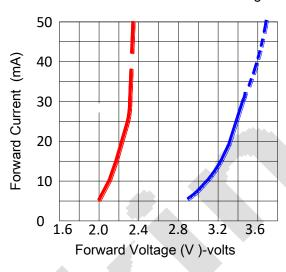
www.ekinglux.com desling@ekingluxs.com



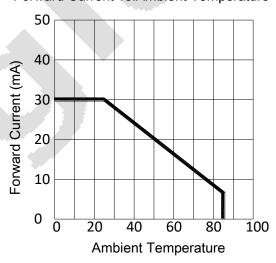
Optical & Electrical Characteristics



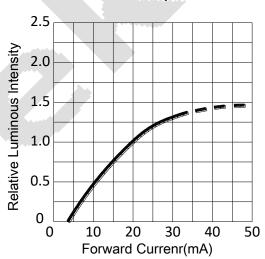
Forward Current vs.Forward Voltage

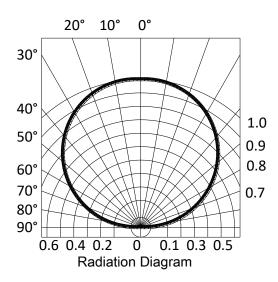


Forward Current vs.Ambient Temperature



Relative Luminous Intensity vs.Forward Currenr





www.ekinglux.com desling@ekingluxs.com



Reliability Test Items And Conditions

| Test Items | Reference | Test Conditions | Time | Quantity | Criterion |
|---|----------------------------|---------------------------------|---------------|----------|-----------|
| Thermal Shock | MIL-STD-202G | -40°C (30min) -100°C (30min) | 100 Cycles | 22 | 0/22 |
| Temperature And Humidity Cyclic | JEITA ED-4701 200 203 | -10℃~65℃; 0%~90%RH | 10cycles | 22 | 0/22 |
| High Temperature Storage | JEITA ED -4071 200 201 | Ta=100°C | 1000H | 22 | 0/22 |
| Low Temperature Storage | JEITA ED -4071 200 202 | Ta=-40°C | 1000H | 22 | 0/22 |
| High Temperature High Humidity Storage | JEITA ED -4071 100 103 | Ta=60°C; RH=90% | 1000H | 22 | 0/22 |
| High Temperature Life Test | JESD22-A108D | Ta=80°C | 1000H | 22 | 0/22 |
| Life Test | JESD22-A108D | Ta=25 ℃ IF=20mA | 1000H | 22 | 0/22 |
| Resistance to Sodering Heat | GB/T 4937, II , 2.2&2.3 | Tsol*=(240±5) ℃10secs | 2 times | 22 | 0/22 |

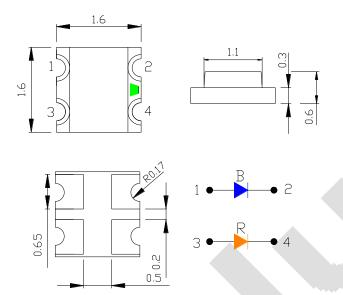
Criteria For Judging Damage

| Test Items | Symbol | Test Conditions | Criteria For Judging Damage |
|------------------------------|---------|---------------------------------|---|
| Forward Voltage | V_{F} | I _F =I _{FT} | Initial Data±10% |
| Recerse Current | I_R | V _R =5V | I _R ≤10uA |
| Luminous Intensity | IV | I _F =I _{FT} | Average I _V degradation≤30%; Single LED I _V degradation≤50% |
| Resistance to Soldering Heat | | - | Meterial without internal cracks,no meterial between stripped,no deaded light |

www.ekinglux.com desling@ekingluxs.com



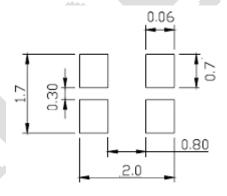
Product size (Unit:mm)



NOTES:

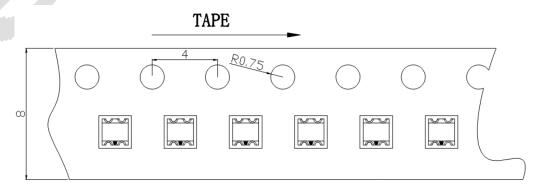
- 1. All dimensions are in millimeters (inches)
- 2. Tolerances are ± 0.2 mm (0.008inch) unless otherwise noted

Recommended Soldering Pad Design (Unit:mm)



Taping and package Spec

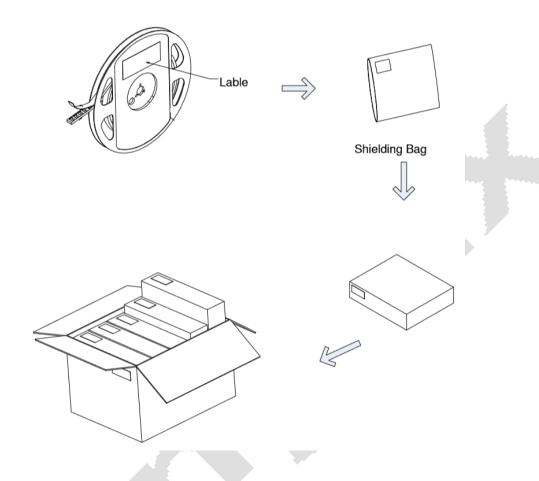
●Tape Specification:4,000pcs Per Reel



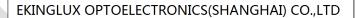
www.ekinglux.com



Packaging



LabelStyle





Emitting Color: Blue

HUE: 466-468 nm


IV:100-150 mcd

QTY: 3000 PCS

example BIN Code: 2 VF: 3.0-3.2 V

DATE: 2018/06/06

RŏHS



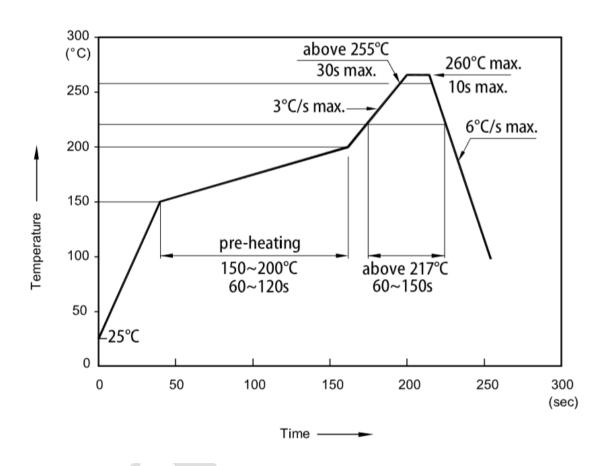
www.ekinglux.com

desling@ekingluxs.com



Useful hint

Reflow Soldering Instructions



- 1. Don't cause stress to the LEDs while it is exposed to high temperature.
- 2. The maximum number of reflow soldering passes is 2 times.
- 3. Reflow soldering is recommended. Other soldering methods are not recommended as they might cause damage to the product.



Precautions

1. Storage:

- •Moisture proof and anti-electrostatic package with moisture absorbent material is used, to keep moisture to aminimum.
- ullet Before opening the package, the product should be kept at 30 $^{\circ}$ C or less and humidity less than 60% RH, and beused within a year.
- •After opening the package, the product should be stored at 30° C or less and humidity less than 10%RH, and besoldered within 24 hours (1day). It is recommended that the product be operated at the workshop condition of 30° C or less and humidity less than 60%RH.
- •If the moisture absorbent material has fade away or the LEDs have exceeded the storage time, baking treatment should be performed based on the following condition: (70±5)°C for 24 hours.

2. Static Electricity:

Static electricity or surge voltage damages the LEDs. Damaged LEDs will show some unusual characteristic such as the forward voltage becomes lower, or the LEDs do not light at the low current. even not light.

All devices, equipment and machinery must be properly grounded. At the same time, it is recommended that wrist bands or anti-electrostatic gloves, anti-electrostatic containers be used when dealing with the LEDs.

3. Vulcanization:

LED curing is due to sulfur being in bracket and the +1 price of silver in the chemical reaction generated Ag2S in the process. It will lead to the capacity of reflecting of silver layer reducing, light color temperature drift and serious decline ,seriously affecting the performance of the product. So we should take corresponding measures to avioding vulcanization, such as to avoid using sulphur volatile substances and keeping away from high sulphur content of the material.