

Technical Data Sheet 1206 Package Chip LED (1.0mm Height)

15-21/Y2C-CQ1R2B/2T

Features

- Package in 8mm tape on 7" diameter reel.
- Compatible with automatic placement equipment.
- Compatible with infrared and vapor phase reflow solder process.
- Mono-color type.
- Pb-free.
- The product itself will remain within RoHS compliant version.

Descriptions

- The 15-21 SMD LED is much smaller than lead frame type components, thus enable smaller board size, higher packing density, reduced storage space and finally smaller equipment to be obtained.
- Besides, lightweight makes them ideal for miniature applications. etc.

Applications

- Backlighting in dashboard and switch.
- Telecommunication: indicator and backlighting in telephone and fax.
- Flat backlight for LCD, switch and symbol.
- General use.

Device Selection Guide

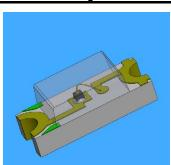
Part No. Chip Materia		Emitted Color	Resin Color
15-21/Y2C-CQ1R2B/2T	AlGaInP	Brilliant Yellow	Water Clear

Everlight Electronics Co., Ltd. http://www.everlight.com Rev.1 Page: 1 of 10

Device No: DSE-0006399 Prepared date:29-Dec-2011 Prepared by:LiXiaoMing

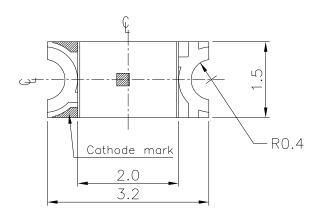
Revision : 1 Release Date:2012-01-09 11:25:28.0

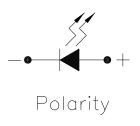
LifecyclePhase: Approved Expired Period: Forever

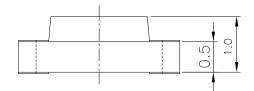




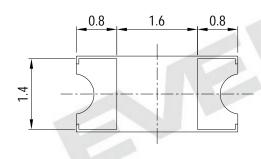
Package Outline Dimensions

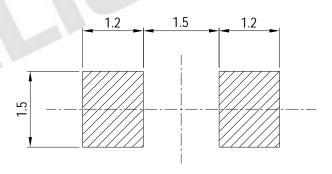






Sodering Pad Recommend





Note: The tolerances unless mentioned is ± 0.1 mm, Unit = mm

Everlight Electronics Co., Ltd.

正式發行 Approved

http://www.everlight.com

Page: 2 of 10

Revision

LifecyclePhase:

Device No: DSE-0006399 Prepared date:29-Dec-2011 Prepared by:LiXiaoMing Release Date:2012-01-09 11:25:28.0

Expired Period: Forever



Absolute Maximum Ratings (Ta=25)

Parameter	Symbol	Rating	Unit
Reverse Voltage	V_R	5	V
Forward Current	I_{F}	25	mA
Peak Forward Current (Duty 1/10 @1KHz)	I_{FP}	60	mA
Power Dissipation	Pd	60	mW
Electrostatic Discharge(HBM)	ESD	2000	V
Operating Temperature	Topr	-40 ~ +85	
Storage Temperature	Tstg	-40 ~ +90	
Soldering Temperature	Tsol	Reflow Soldering: 260 Hand Soldering: 350	for 10 sec.

Electro-Optical Characteristics (Ta=25)

Parameter	Symbol	Min.	Тур.	Max.	Unit	Condition	
Luminous Intensity	Iv	72.00	 -	180.00	mcd		
Viewing Angle	2 1/2		130		deg		
Peak Wavelength	λр	4.19	591		nm		
Dominant Wavelength	λd	585.5		591.5	nm	I _F =20mA	
Spectrum Radiation Bandwidth	λ		15		nm		
Forward Voltage	V_{F}	1.75		2.35	V		
Reverse Current	I_R			10	μA	V _R =5V	

Notes:

1. Tolerance of Luminous Intensity ±11%

2.Tolerance of Dominant Wavelength ±1nm

3.Tolerance of Forward Voltage ±0.1V

Everlight Electronics Co., Ltd. http://www.everlight.com Rev.1 Page: 3 of 10

Device No: DSE-0006399 Prepared date:29-Dec-2011 Prepared by:LiXiaoMing Release Date:2012-01-09 11:25:28.0

LifecyclePhase: Expired Period: Forever Expired Period: Forever



Bin Range Of Luminous Intensity

Bin	Min	Max	Unit	Condition
Q1	72.00	90.00		I _F =20mA
Q2	90.00	112.00	med	
R1	112.00	140.00		
R2	140.00	180.00		

Bin Range Of Dom. Wavelength

Groups	Bin	Min	Max	Unit	Condition
C	D3	585.50	588.50		
	D4	588.50	591.50	nm	I _F =20mA

Bin Range Of Forward Voltage

Group	Bin	Min	Max	Unit	Condition
В	0	1.75	1.95	V	I _F =20mA
	1	1.95	2.15		
	2	2.15	2.35		

Notes:

1.Tolerance of Luminous Intensity ±11%

2. Tolerance of Dominant Wavelength ±1nm

3.Tolerance of Forward Voltage ±0.1 V

Everlight Electronics Co., Ltd.

正式發行 Approved

http://www.everlight.com

Page: 4 of 10

Device No: DSE-0006399 Revision

LifecyclePhase:

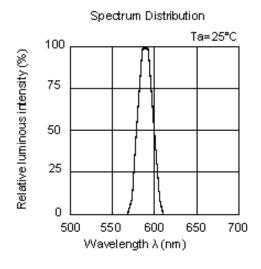
Prepared date:29-Dec-2011

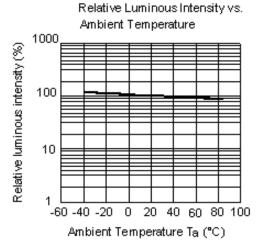
Prepared by:LiXiaoMing Release Date:2012-01-09 11:25:28.0

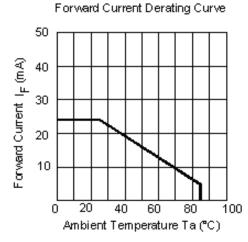
Expired Period: Forever

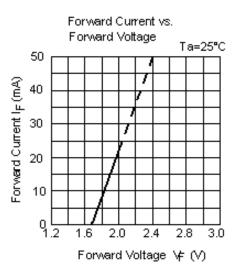


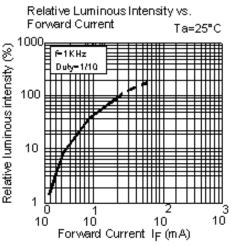
Typical Electro-Optical Characteristics Curves

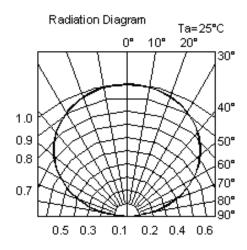












Everlight Electronics Co., Ltd.

http://www.everlight.com Prepared date:29-Dec-2011

Page: 5 of 10

Device No: DSE-0006399 **Revision**

Prepared by:LiXiaoMing Release Date:2012-01-09 11:25:28.0

LifecyclePhase: Approved

Expired Period: Forever

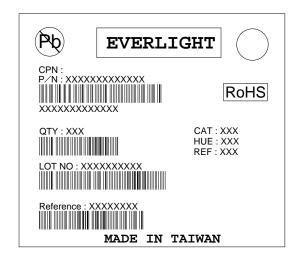


Label explanation

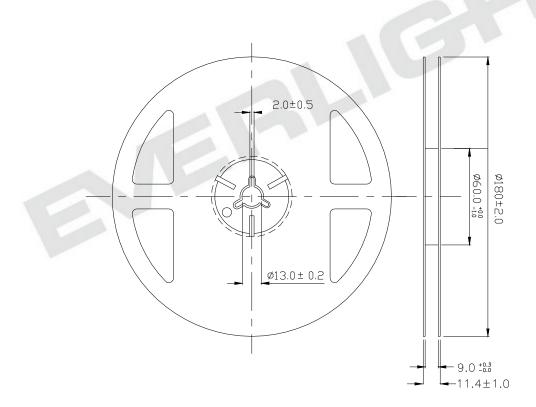
CAT: Luminous Intensity Rank

HUE: Chromaticity Coordinates

REF: Forward Voltage Rank



Reel Dimensions



Note: The tolerances unless mentioned is ± 0.1 mm, Unit = mm

Everlight Electronics Co., Ltd.

Device No: DSE-0006399

http://www.everlight.com Prepared date:29-Dec-2011

Prepared by:LiXiaoMing Release Date:2012-01-09 11:25:28.0

Page: 6 of 10

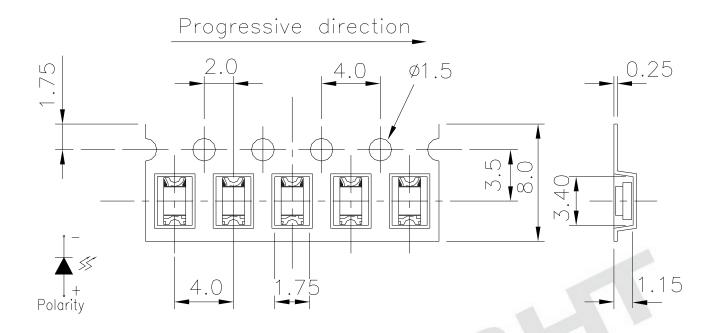
LifecyclePhase: 正式發行 Approved

Revision

Expired Period: Forever

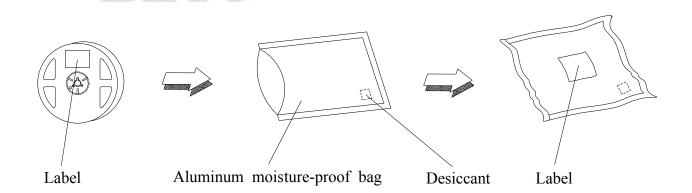


Carrier Tape Dimensions: Loaded quantity 2000 PCS per reel



Note: The tolerances unless mentioned is ± 0.1 mm, Unit = mm

Moisture Resistant Packaging



Everlight Electronics Co., Ltd.

正式發行 Approved http://www.everlight.com

Rev.1 Page: 7 of 10

Revision Device No: DSE-0006399

Prepared date:29-Dec-2011

Prepared by:LiXiaoMing Release Date:2012-01-09 11:25:28.0

Expired Period: Forever



Reliability Test Items And Conditions

The reliability of products shall be satisfied with items listed below.

Confidence level: 90%

LTPD: 10%

No.	Items	Test Condition	Test Hours/Cycles	Sample Size	Ac/Re
1	Reflow Soldering	Temp.: 260 ±5 Min. 5sec.	6 Min.	22 PCS.	0/1
2	Temperature Cycle	H:+100 15min 5 min L:-40 15min	300 Cycles	22 PCS.	0/1
3	Thermal Shock	H:+100 5min 10 sec L:-10 5min	300 Cycles	22 PCS.	0/1
4	High Temperature Storage	Temp.: 100	1000 Hrs.	22 PCS.	0/1
5	Low Temperature Storage	Temp. : -40	1000 Hrs.	22 PCS.	0/1
6	DC Operating Life	$I_F = 20 \text{ mA}$	1000 Hrs.	22 PCS.	0/1
7	High Temperature / High Humidity	85 / 85%RH	1000 Hrs.	22 PCS.	0/1

Everlight Electronics Co., Ltd. http://www.everlight.com

Prepared date:29-Dec-2011

Prepared by:LiXiaoMing Release Date:2012-01-09 11:25:28.0

Page: 8 of 10

Expired Period: Forever

Rev.1

Revision : 1

LifecyclePhase: Approved

Device No: DSE-0006399



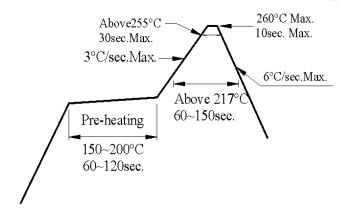
Precautions For Use

1. Over-current-proof

Customer must apply resistors for protection, otherwise slight voltage shift will cause big current change (Burn out will happen).

- 2. Storage
- 2.1 Do not open moisture proof bag before the products are ready to use.
- 2.2 Before opening the package: The LEDs should be kept at 30 or less and 90%RH or less.
- 2.3 After opening the package: The LED's floor life is 1 year under 30 or less and 60% RH or less. If unused LEDs remain, it should be stored in moisture proof packages.
- 2.4 If the moisture absorbent material (silica gel) has faded away or the LEDs have exceeded the storage time, baking treatment should be performed using the following conditions.

 Baking treatment: 60±5 for 24 hours..
- 3. Soldering Condition
- 3.1 Pb-free solder temperature profile



- 3.2 Reflow soldering should not be done more than two times.
- 3.3 When soldering, do not put stress on the LEDs during heating.
- 3.4 After soldering, do not warp the circuit board.

Everlight Electronics Co., Ltd.

Device No: DSE-0006399

http://www.everlight.com

Prepared date:29-Dec-2011

Rev.1 Page: 9 of 10

Prepared by:LiXiaoMing Release Date:2012-01-09 11:25:28.0

Expired Period: Forever

Revision

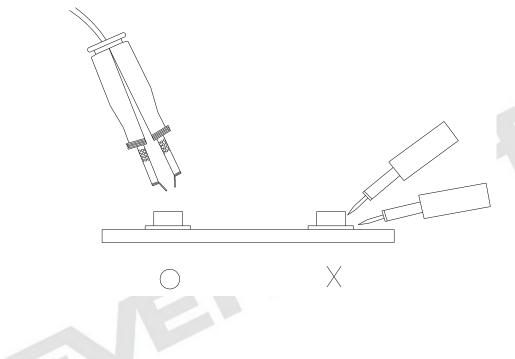


4. Soldering Iron

Each terminal is to go to the tip of soldering iron temperature less than 350 for 3 seconds within once in less than the soldering iron capacity 25W. Leave two seconds and more intervals, and do soldering of each terminal. Be careful because the damage of the product is often started at the time of the hand solder.

5.Repairing

Repair should not be done after the LEDs have been soldered. When repairing is unavoidable, a double-head soldering iron should be used (as below figure). It should be confirmed beforehand whether the characteristics of the LEDs will or will not be damaged by repairing.



EVERLIGHT ELECTRONICS CO., LTD.

Revision

Office: No 25, Lane 76, Sec 3, Chung Yang Rd, Tucheng, Taipei 236, Taiwan, R.O.C Tel: 886-2-2267-2000, 2267-9936

Fax: 886-2267-6244, 2267-6189, 2267-6306

http://www.everlight.com

Everlight Electronics Co., Ltd. http://www.everlight.com Rev.1 Page: 10 of 10

Device No: DSE-0006399 Prepared date:29-Dec-2011 Prepared by:LiXiaoMing Release Date:2012-01-09 11:25:28.0

LifecyclePhase: Approved Expired Period: Forever