

Customer: (客戶)

# 承認書 Specification For Approval

Descriptio	<b>n</b> :(產品描述) <b>S</b>	SMDLED17	06			
Part number:(產品型號) TJ-S1706BCF11HQPL8-A3						
Date:	(日期)					
Approved By: (客戶承認)						
Prepared By:(我司承認)						
	Approval	Check	Design	Sales		
	 核准	· · · · · · · · · · · · · · · · · · ·	製作	 業務		

Customer Service Hotline: 400-676-8616

TEL: 0769-8662 5999 0769-8200 2226 FAX: 0769-8200 2227

E-MIAL: dg@togialed.com WEB: www.togialed.com



#### **Features**

1.7mm x 0.6mm SMT LED, 1.1mm thickness

Low power consumption TOGIALED

Wide view angle

Package: 4000pcs/reel

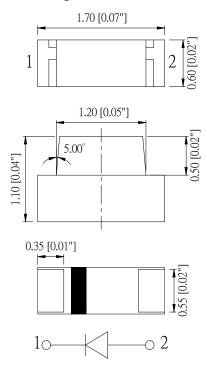
**RoHS Compliant** 

# **Applications**

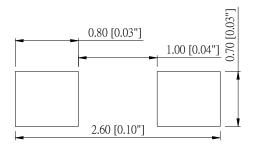
Ideal for back light and indicator

Various colors and lens types available

# Package outlines



# Recommend Pad Layout





Part No.	Emitted color	Dice	Lens color
TJ-S1706BCF11HQPL8-A3	Blue	AlGalnP	Water transparent

#### Notes:

- 1. All dimensions are in millimeters (inches);
- 2. Tolerances are  $\pm 0.1$ mm (0.004inch) unless otherwise noted.





# Absolute Maximum Ratings (TA=25℃)

Parameter	Symbol	Value	Unit
Forward current	If	20	mA
Reverse voltage	Vr	5	V
Power dissipation	Pd	108	mW
Operating temperature	Тор	-40 ~+80	$^{\circ}$
Storage temperature	Tstg	-40 ~+85	$^{\circ}$
Peak pulsing current (1/8 duty f=1kHz)	Ifp	125	mA

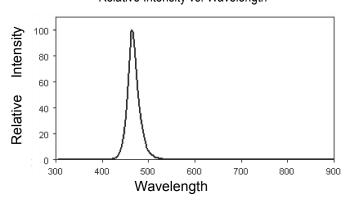
# Electro-optical characteristics (TA=25℃)

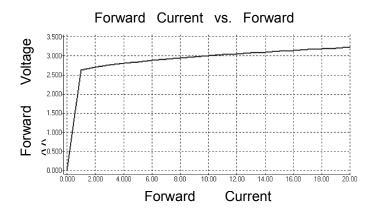
Parameter	Test Condition	Symbol	Value			Unit
i arameter			Min	Тур	Max	Offic
Wavelength at peak emission	If=20mA	λр		470		nm
Spectral half bandwidth	If=20mA	Δλ		35		nm
Dominant wavelength	If=20mA	$\lambda$ d	460		470	nm
Forward voltage	If=20mA	Vf	2.8		3.4	V
Luminous intensity	If=20mA	lv	80		200	mcd
Viewing angle at 50% lv	If=10mA	2 θ 1/2		120		Deg
Reverse current	Vr=5V	lr			10	μΑ



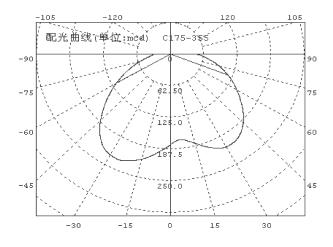
# Optical Characteristic Curves

Relative Intensity vs. Wavelength





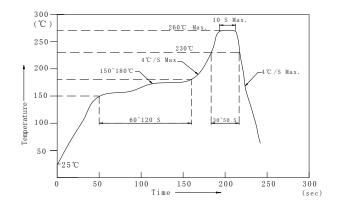
Directive





#### Reflow Profile

## ■ Reflow Temp/Time



#### Notes:

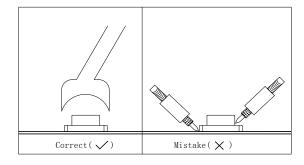
- 1.We recommend the reflow temperature 245  $^{\circ}$ C(±5 $^{\circ}$ C).the maximum soldering temperature should be limited to 260 $^{\circ}$ C. TOGIALED
- 2.Don't cause stress to the epoxy resin while it is exposed to high temperature.
- 3. Number of reflow process shall be 2 times or less.

#### ■Soldering iron

Basic spec is  $\leq$  5sec when  $320^{\circ}\text{C}(\pm20^{\circ}\text{C})$ . If temperature is higher, time should be shorter( $\pm10^{\circ}\text{C} \rightarrow \pm1$ ). Power dissipation of iron should be smaller than 20W, and temperatures should be controllable .Surface temperature of the device should be under  $350^{\circ}\text{C}$ .

#### ■Rework

- 1.Customer must finish rework within 5 sec under 340°C.
- 2. The head of iron cannot touch copper foil
- 3. Twin-head type is preferred.

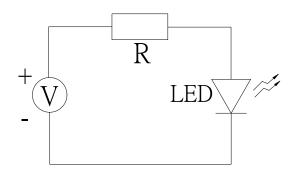


■ Avoid rubbing or scraping the resin by any object, during high temperature, for example reflow solder etc.



# Test circuit and handling precautions

#### ■ Test circuit



### ■ Handling precautions

1. Over-current-proof

Customer must apply resistors for protection; otherwise slight voltage shift will cause big current change (Burn out will happen).

# 2. Storage

2.1 It is recommended to store the products in the following conditions:

Humidity: 60% R.H. Max.

Temperature :  $5^{\circ}$ C~30°C(41°F~86°F)

2.2 Shelf life in sealed bag: 12 month at <5°C~30°C and <30% R.H. after the package is Opened, the products should be used within a week or they should be keeping to stored at ≤20 R.H. with zip-lock sealed.</p>

#### 3. Baking

It is recommended to baking before soldering when the pack is unsealed after 72hrs. The Conditions are as followings:

 $3.160\pm3$  °C x(12~24hrs) and <5%RH, taped reel type

3.2  $100\pm3^{\circ}$ C x(45min~1hr), bulk type

3.3 130 $\pm$ 3°C x(15~30min), bulk type



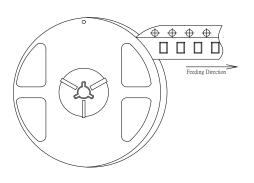
# Test items and results of reliability

Туре	Test Item	Test Conditions	Note	Number of Damaged
Environmental Sequence	Temperature Cycle	-40°C 30min ↑ →(25°C/5min)↓ 100°C 30min	100 cycle	0/22
	Thermal Shock	-40°C 15min ↑ ↓ 100°C 15min	100 cycle	0/22
	High Humidity Heat Cycle	30℃⇔ 65℃ 90%RH 24hrs/1cycle	10 cycle	0/22
	High Temperature Storage	Ta=100°C	1000 hrs	0/22
	Humidity Heat Storage	Ta=60℃ RH=95%	1000 hrs	0/22
	Low Temperature Storage	Ta=-40°C	1000 hrs	0/22
Operation Sequence	Life Test	Ta=25℃ IF=20mA	1000 hrs	0/22
	High Humidity Heat Life Test	60℃ RH=95% IF=10mA	500 hrs	0/22
	Low Temperature Life Test	Ta=-20℃ IF=20mA	1000 hrs	0/22

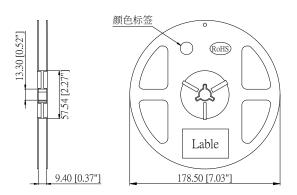


# 1706Series SMD Chip LED Lamps Packaging Specifications

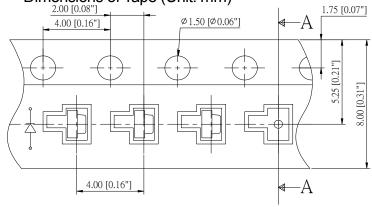
# Feeding Direction

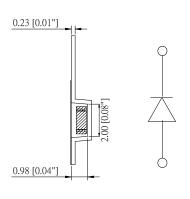


## Dimensions of Reel (Unit: mm)

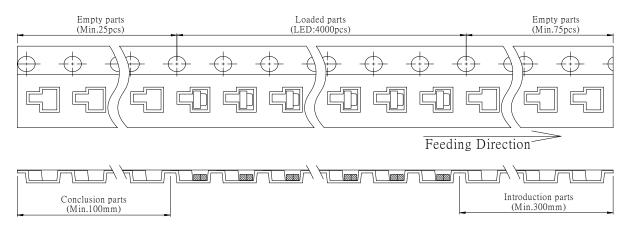


## Dimensions of Tape (Unit: mm)





#### Arrangement of Tape



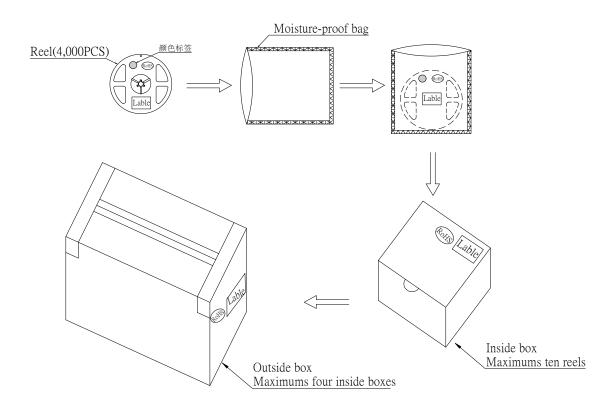
### Notes:

- 1. Empty component pockets are sealed with top cover tape;
- 2. The maximum number of missing lamps is two;
- 3. The cathode is oriented towards the tape sprocket hole in accordance with ANSI/EIA RS-481 specifications.
- 4. 4,000 pcs/Reel.



## 1706 Series SMD Chip LED Lamps Packaging Specifications

#### Packaging specifications



#### Notes:

Reeled products (numbers of products are 4,000pcs) packed in a seal off moisture-proof bag along with a desiccant one by one, ten moisture-proof bag of maximums (total maximum number of products are 40,000pcs) packed in an inside box (about size: 240x 220x 120mm) and four inside boxes of maximums are put in the outside box (about size: 460mm x 246mm x 250mm) Together with buffer material, and it is packed. (Part No., Lot No., quantity should appear on the label on the moisture-proof bag, part No. and quantity should appear on the label on the cardboard box.) The number of the loading steps of outside box (cardboard box) has it to three steps.